

COMMONWEALTH of VIRGINIA

Jennifer B. DeBruhl

DEPARTMENT OF RAIL AND PUBLIC TRANSPORTATION

(804) 786-4440

Director

600 EAST MAIN STREET, SUITE 2102 RICHMOND, VA 23219-2416 FAX (804) 225-3752 Virginia Relay Center 800-828-1120 (TDD)

APPROVED MINUTES CTB Rail and Transit Subcommittee Meeting

VDOT Central Office – HR Training Room 1221 East Broad Street Richmond, Virginia 23219 Tuesday, June 21, 2022, 9:00 am

The CTB Rail and Transit Subcommittee held a meeting on June 21, 2022. The location was VDOT HR Training Room, located at 1221 East Broad Street, Richmond, Virginia, 23219.

CTB MEMBERS PRESENT

Jennifer DeBruhl (Chair), Stephen Johnsen, E. Scott Kasprowicz, Frederick Stant, III, Thomas Fowlkes, Mark Merrill, Cedric Rucker, Dr. Raymond Smoot, Mary Hynes, and Wayne Coleman

STAFF AND OTHERS PRESENT

Sheila Beard (VDRPT), Emily Stock (VDRPT), Chris Swanson (VDOT), Chris Berg (VDOT), Jen Deci (Office of the Governor), Bond Magevney, Tiffany Dubinsky (VDRPT), Tanyea Darrisaw (VDRPT), Linda Balderson (VDRPT), Andrew Wright (VDRPT), Mike Todd (VDRPT), Janet Mineva (VDRPT), Lisa Guthrie (VA Transit Assoc.) and Robert Whitfield.

CALL TO ORDER

Chair DeBruhl called the meeting to order at 9:00 a.m. and welcomed everyone to the meeting.

APPROVAL OF THE May 17, 2022 MINUTES

On a motion by Stephen Johnsen and seconded by Cedric Rucker, the May 17, 2022, CTB Rail and Transit Subcommittee meeting minutes were approved.

DIRECTOR'S UPDATE

Presented by Chair Jennifer DeBruhl

Chair DeBruhl provided everyone with a brief overview of what to expect in the board meeting with the updates to Six-Year Program and Budget along with updates and presentations the Rail Industrial Access projects.

Another item mentioned to the committee, DRPT was awarded a \$100,000 federal discretionary grant (ICAM) which will assist with the technology platform in the transportation navigator. This allows for improvements to the platform by adding more information. DRPT is very happy to be awarded this funding. Also, there is a continued increase in transit ridership. April was up 3% over March and steady increases add up over time.

HJ 542 VIRGINIA TRANSIT EQUITY & MODERNIZATION STUDY UPDATE

Presented by Grant Sparks, Acting Chief of Public Transportation, DRPT

Mr. Sparks briefed the Transit & Rail CTB Subcommittee on the HJ542 Virginia Transit Equity and Modernization Study. The subcommittee had been briefed twice already, and this was the final briefing prior to DRPT submitting the final report to the General Assembly. Mr. Sparks provided an overview of HJ 542 and summarized the key study activities that have been completed to date, including the development of an Interim Study Report, Study Action Plan, and various public and stakeholder engagement activities. Mr. Sparks also briefed the subcommittee on the findings from the study, as well as the recommended actions. In August DRPT will be submitting the final study report to the General Assembly.

Commonwealth Rail Fund: Benefit-Cost-Analysis

Presented by Michael Todd, Rail Programs Director, DRPT

Mr. Todd provided an overview of DRPT's rail project benefit-cost analysis model. Specifically, Mr. Todd discussed the history of the development of the model, current uses, major inputs and outputs of the model, as well as recent updates that have been incorporated into the model. At its core, the model monetizes the benefits of capital investments in the rail network, and is a required part of the scoring criteria for applications to the FREIGHT grant program. Recent updates to the model include the incorporation of freight rail reliability measures.

PUBLIC COMMENT

Mr. Robert Whitfield of Fairfax provided public comment to the Subcommittee.

ADJOURNMENT

Chair DeBruhl adjourned the meeting at 10:14 a.m. All presentations to the Board and meeting video can be found at <u>www.drpt.virginia.gov/rail/ctb-rail-transit-subcommittee/</u>

Respectfully Submitted: Sheila Beard, Executive Assistant



Agenda

CTB Rail and Transit Subcommittee Meeting VDOT Central Office – HR Training Room 1221 East Broad Street Tuesday, June 21, 2022 9:00 a.m.

- 1. Approval of the May 17, 2022 Minutes
- 2. Director's Update Jennifer DeBruhl
- 3. HJ 542 Virginia Transit Equity & Modernization Study Update Grant Sparks
- 4. Commonwealth Rail Fund: Benefit-Cost-Analysis Michael Todd
- 5. Public Comment





HJ 542 Virginia Transit Equity & Modernization Study

June 21, 2022

Grant Sparks, AICP

Acting Chief of Public Transportation, DRPT



Outline

- Study Background
- Key Study Activities
- Interim Study Report Summary
- Action Plan Summary
- Next Steps

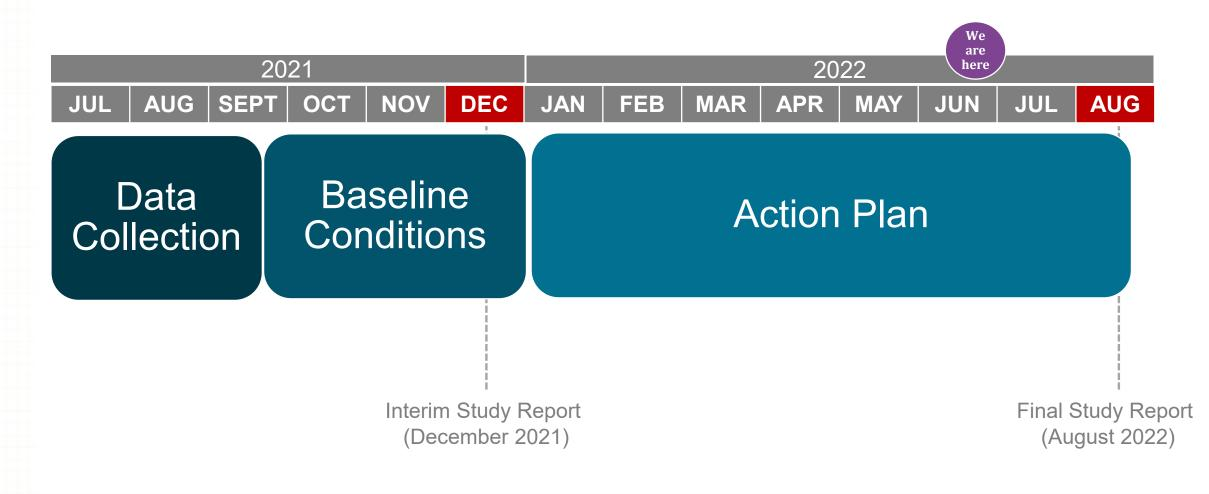
Study Background

HJ 542 (2021)

- DRPT to complete a needs assessment focusing on the equitable delivery of transit services and modernization of transit in the Commonwealth
- In addition to "equity" and "modernization" the resolution requires DRPT to explore a wide variety of topics
- Emphasis on transit services and engagement opportunities for underserved and underrepresented communities







Key Study Activities

Completed

- ✓ Data Collection
- ✓ Transit Agency Survey
- ✓ Rider Focus Groups
- ✓ Baseline Conditions Assessment
- ✓ Interim Study Report
- ✓ Action Plan

- ✓ Transit Equity & Modernization Committee (TEMC)
- ✓ Technical Working Groups (TWGs)
- ✓ Stakeholder Meetings
- ✓ Agency Briefings
- ✓ Share Your Transit Story Campaign
- ✓ Virtual Forum

Upcoming

Final Study Report

Interim Study Report Summary

- Basic transit infrastructure (shelters, benches, lighting, etc.) is insufficient
- Many bus stops are poorly placed and not well-connected to sidewalks
- Availability of transit in Virginia is high, but gaps do exist
- There is increasing interest in piloting zero-fare services to overcome barriers to transit accessibility
- More and better data is needed to make well-informed decisions







Interim Study Report Summary

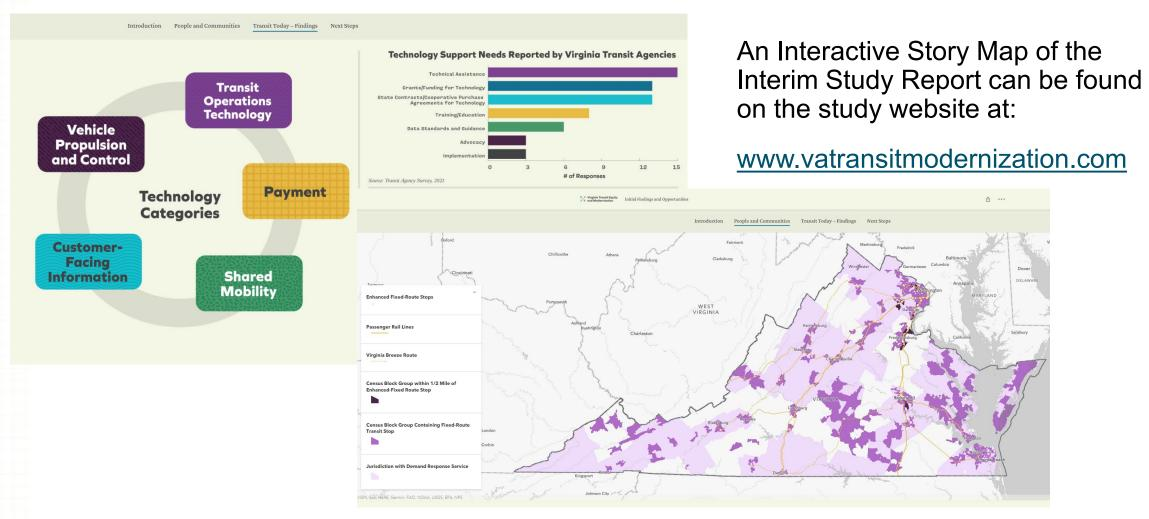
- There is a significant interest from Virginia's transit agencies to electrify fleets and adopt newer transit technologies, but additional resources are required (funding, skilled workforce, training, technical assistance, etc.)
- Transit is among the safest ways to travel, but there is room to improve both perceived and actual safety for transit riders, operators, and employees.
- Some transit riders have limited opportunities to be part of the decision-making process
- Most transit agencies do not have rider advisory boards or committees







Interim Study Report Summary



Action Plan Summary

Highlights

- Develop technical guidance or policy on bus stop design elements and installation
- Develop guidance or best practices to help streamline stakeholder coordination and prioritize improvements around bus stops
- Update MERIT Capital scoring criteria to incentivize improvements to bus stop infrastructure
- Develop technical guidance or industry best practices for monitoring and reporting on infrastructure performance and condition
- Develop qualitative and quantitative metrics to measure reliable and effective transit service that promotes access to opportunity
- Update and enhance DRPT's Transit Strategic Plan (TSP) guidelines to provide strategies for enhanced public engagement

Action Plan Summary

Highlights

- Identify a statewide transit electrification goal and develop a statewide transit electrification transition plan
- Develop recurring assessments of transit technologies used in the Commonwealth
- Develop guidance for establishing and negotiating transit technology contracts
- Expanded use of transit data standards such as GTFS Real-time and GTFS Flex
- Provide research and best practices for transit agencies to coordinate with local public safety and law enforcement
- Promote and encourage the creation of rider advisory council/committees with local transit agencies
- Promote the availability of DRPT technical assistance and funding programs and create a guide for agencies that outlines available assistance sources (federal, state and regional funding).

Action Plan Summary



What is the Virginia **Transit Equity and Modernization Study?**

Table of Contents Public & Stokoholder Engegement Interactive Date Driven Tools 4 Action Plan Development Process Potential Actions. Shaly Outcomes

> K 7 Virginia Transit → Equity and K Modernization

- 2

During the 2021 General Assembly sension, History The purpose of this document is to key out pountia Joint Resolution 542 was created with a wide actions the Constonwealth might consider to sange of support from interest groups across the Commonwealth, This legislation requires DRPT modernize its transit infrastructure and operations. This document includes a high level overview of to complete a mostly amendment that locanes on the stalleholder and public input and technical analysis completed to klenicity and refine transit the inclusive delivery of transit services and the modernization of transit in Virginia. This legislation mosts, potential actives to address these mode. also calls for emphasis to be placed on looking at and amicipated outcomes of the Study. transit services and engagement opportunities for This Study is being done in parallel with other underserved and underrepresented communities. efforts to modernize the Commonwealth's transit practices, including the Joint Legislative Audit & The overarching goal of the Study is to crosse an uncentant of current conditions, identify opportunities for improvement, and develop an Roview Commission Transportation Industructure and Punding Study, Virginia Transit Association's action plan that works sowards the desired outcomes-Transit Equity Toolkit, and the Transit Service Delivery Advisory Committee's movings. of a more modern transit system across Virginia. The feast results of the Study will include a needs essment locused on inclusive delivery of transportation services and mederatanion of transit-including targeted recommendations and similaries for Virginia's transit agencies and

▲ Virginia Transit Equity And Modernization

Near-Term Actions (1-3 years)

Action	Anticipated Level of Effort	Agency Benefits	Rider Benefits	Technical Area
Provide transit agency staff, local decision-makers, and the public with information about trade-offs to make decisions that provide the greatest economic and societal benefits	► BB Low	 More informed decision-making More efficient allocation of resources 	 Higher quality transit infrastructure New or enhanced transit service 	Transit Accessibility
Develop resources to assist agencies with improving their fare collection policy and practices	► BB Low	 More informed decision-making More efficient allocation of resources 	 Improved customer experience 	Transit Accessibility
Develop suggested best practices for coordination between land use planning and transit planning	Medium	 Increased coordination with partner agencies Shared knowledge of industry best practices 	 Improved processes that center rider needs 	Transit Accessibility
Provide guidance or best practices for more effective stakeholder coordination when prioritizing improvements around bus stops	Medium	 Increased coordination with partner agencies 	 Improved processes that center rider needs Higher quality transit infrastructure 	Adequacy of Infrastructure
Develop technical guidance or policy on bus stop design elements and development	F (9 (9) Low	 More efficient allocation of resources 	 Higher quality transit infrastructure Improved processes that center rider needs 	Adequacy of Infrastructure
Provide technical guidance or industry best practices for monitoring and reporting infrastructure performance	► BB Low	 New or improved metrics and measures to track performance 	 Improved processes that center rider needs 	Adequacy of Infrastructure
Establish statewide goals for electrifying transit vehicles and a transition plan to convert transit agency fleets	Medium	 New or improved metrics and measures to track performance 	 Increased use of state-of-the-art technologies 	Electrification
Conduct recurring assessment of innovations in the electric transit vehicle industry	July July High (ongoing)	 More informed decision-making More efficient allocation of resources 	 Increased use of state-of-the-art technologies 	Electrification
Develop implementation resources for agencies to assist with fleet transition planning	Medium	 More informed decision-making More efficient allocation of resources 	 Increased use of state-of-the-art technologies 	Electrification

*Unless otherwise indicated, DRPT is leading implementation of the actions outlined in this table


Potential Actions

17

DRAFT ACTION PLAN SUMMARY | APRIL 2022

Next Steps

- The Draft Action Plan was available for Public Comment in May 2022
- DRPT will submit a Final Study Report to the General Assembly in August 2022
- DRPT will develop policies, procedures, and/or scopes of work for items listed in the Study Action Plan



Questions?

Grant Sparks grant.sparks@drpt.Virginia.gov

Commonwealth Rail Fund: Benefit-Cost-Analysis CTB Subcommittee – June 21, 2022

Michael Todd, Rail Programs Director Department of Rail and Public Transportation



AGENDA

- Purpose / Overview
- Major Inputs
- Recent Updates





Purpose & Overview



Purpose / Use

REF Application Criteria

Code included need for any project's benefit to exceed the cost

Monetize benefits of truck to rail diversion

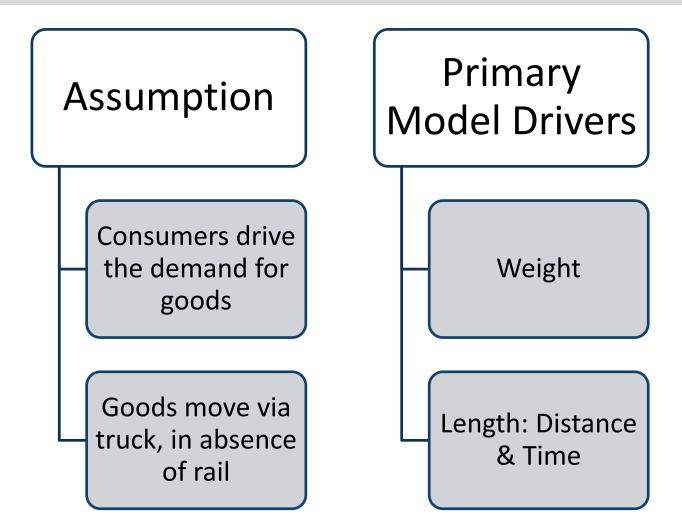
• Project cost vs monetized benefits of rail travel

Current Uses

- FREIGHT Application Scoring Criteria
- State Rail Plan
- RIA (non-application criteria)
- Project prioritization
- Federal Applications



Primary Drivers





Major inputs



BCA INPUTS: Timeline

	Applicant Entry Field Name	Information Entry	Units or Accepted Values	Description/Definition
	Current Year		4-Digit Year	The current year, the year in which projects are scored.
Project Timeline	Project Start		4-Digit Year	The year in which project construction is slated to begin.
ЧŢ	Project Finish		4-Digit Year	The first full year in which project construction will be finished, project benefits will start to be realized in this year.



BCA INPUTS: Location

ct Location	Associated Highway	I-64 I-66 I-95 US29 US58 US460	<u> </u>	(I-64, I-66, I-81, I-95, US29,	The highway(s) that new rail freight or passenger service is diverting from when switching from highway use. Click to select one or more highways from the list at left. For state average, select all highways. To select or remove individual counties from selected highways go to <u>Detailed</u> <u>Location</u> worksheet (Make Highway Selection First).
oje		Rural	Urban		
Pro	Rural and Urban Breakdown	76.81%	23.19%	Rural Percentage,Urban Percentage	Percentages of Rural and Urban along the selected routes.



BCA INPUTS: Rail Data

Annual tons of rail shipments (current)	0	ton <i>si</i> year	The current tonnage of rail shipments being made that can be associated with the project that start in, finish in, travel within or go through Virginia.
Current Railcar Demand		# of railcars/year	Number of rail cars hauled on the line or branch serving the project (previous year).
Additional Annual Railcar Demand	<u>Please See</u> <u>Bailcar/Passenger Demand</u> <u>Worksheet</u>	# of railcars/year	Projected number, in addition to the current railcar demand, of railcars needed for service, by year, after project completion.
Rail tons per railcar	70.20	ton <i>si</i> railear	The average number of tons carried by one railcar on the project route. This value can be changed if detailed information about the shipments made on this route are available and will override the default value listed for trucks per railcar. The default value is 70.2 tons/railcar.
Railcars per train		railcars/train	Average number of railcars in a train for the freight service associated with this project.
Freight Rail Route Length, current		mi	Length of the current route.
Freight Rail Route length, after project completion		mi	Length of the new route after project construction.
Reduced Freight Mileage	0.00	mi	Distance the track in VA has been shortened, in miles, due to the construction of the project. (current-after project completion).
Rail Average Travel Speed		mph	The average speed of freight trains using the projected route per year.
Standard Deviation of Freight Travel Times, current		units	Current standard deviation of travel times.
Standard Deviation of Freight Travel Times, after project completion		units	Post-project standard deviation of travel times.
Percent Increase in Reliability	0.00%	percent	Percent increase in reliability, scaled from the percent change in standard deviations.
Reliability Payoff	\$2,200.00	dollars/million ton miles	Benefit per 1% increase in reliability per million ton miles.
Number of Rail Crossings Removed		number	Number of rail crossings removed due to the construction of the project.
Inventory Cost of Freight	0.0034	dollars/ton/hour	Cost of inventory per ton, per hour in transit. Virginia freight average if \$0.0034. Change if necessary.



Rail Freight Data

BCA INPUTS: Truck Data

	Truck Trip Length, Current (VA)		miles	Average distance traveled per trip by freight trucks, that will switch to rail after project completion. The mileage reflects highway miles driven in Virginia.
ight Data	Trucks per railcar	3.41	#	The average number of trucks required to replace one railcar. The default value is based on freight movements starting in, ending in, travelling through or travelling within the State of Virginia. This value will be overwritten if rail tons per railcar and/or tons per truck load are overwritten.
c Frei	Truck Average Travel Speed	55.00	mph	Average speed of trucks on routes competing with rail lines.
[rue	Trucks per Year	0.00	# of Trucks	Number of trucks per year assuming all railcar demand is diverted to trucks.
	Tons per Truck Load	20.59	tons/truckload	The average number of tons carried by one truck related to the the project route. This value can be changed if detailed information about the shipments made on this route are available and will override the default value listed for trucks per railcar. The default value is 20.59 tons/truck.



BCA INPUTS: Cost

			Ca	pital Costs (All Costs Assoc
1) Fill in Project Costs	Capital Costs (All Costs Associated, DRPT + Other sources of funding)	Environmental Evaluation/ Permitting	Public Involvement	Design Engineering
2022	\$ 20,000.00			
2023		\$ 40,000.00		
2024				
2025				
2026				
2027				
2028				
2029				



BCA INPUTS: Carloads

Freight	Projected number of railcars needed for service (total, in Yirginia), by year, after project completion.	Number of Railcars needed in addition to current service demand. (Total Needed - Current Used)
0	0	
1		
2		
3		
4		
5		
6		
7		
8		
9		
10		
11		
12		



BCA OUTPUTS: Summary

-	Monetary Totals	Definition
Congestion Reduction Benefit	\$	Improvement in the levels of highway congestion realized by shifting freight from truck to rail, reducing the number of trucks on major highways.
Environmental Improvement - (Shift from trucks to trains)	\$	Benefit associated with the reduction in the level of Carbon Dioxide, Volatile Organic Compounds, Nitrogen Oxides and Particulate Matter due do truck traffic moving to rail.
Environmental Improvement - (Distance Reduction)		Benefit associated with the reduction in the level of Carbon Dioxide, Volatile Organic Compounds, Nitrogen Oxides and Particulate Matter due the freight network being reduced in length.
Shipping Cost Reduction - (Distance Reduction)		When an existing route is reduced in length, the cost to ship freight will be reduced resulting in a shipping cost reduction.
Shipping Cost Reduction - (Mode Switch)	\$	As the shipping costs per mile vary between truck and trains, a shift to rail from truck will result in a lower shipping cost per ton mile for long haul shippers. This is the benefit realized by reducing switching shipping modes.
Savings in Pavement Maintenance	\$-	When trucks shift from truck freight to rail, the maintenance cost for the highway routes will decrease. This calculates the reduction in road pavement maintenance costs due to the shift.
Accident Reduction Benefit	\$	Reduction in the probability of having an accident on the highway due to reduction of truck mileage.



BCA OUTPUTS: BCA

	BC Ratio (NPV 3%)	BC Ratio (NPV 7%)
DRPT Funds Only	2.993	2.334
Total (All Funds)	1.496	1.167



RECENT UPDATES



Additional Benefits

Inventory Carrying Cost

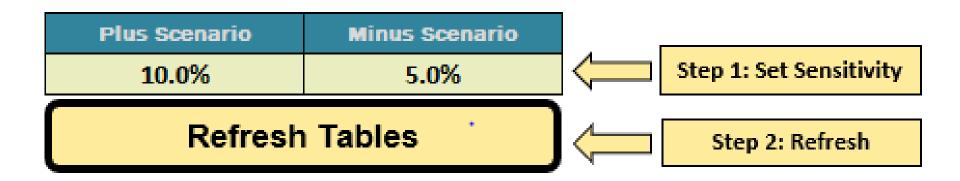
- value of time for goods movement
- average travel time
- average value per ton of freight
- model includes a Virginia average or grantee can update

Reliability

- monetizes increased predictability in travel times
- uses standard deviations (provided by the user) to measure the decrease in uncertainty



Additional Functionality



- Sensitivity Analysis
 - Vary key inputs and see the relative impact on the BCA results given a change to one parameter.



Additional Functionality

Non-Monetary Benefit Totals

	Total reduction in truck VMT	
its	Number of trucks replaced by rail	
nt Benefits	Kilograms of NOx reduced from truck diversion	
Freight	Kilograms of Co2 reduced from truck diversion	
	Kilograms of other pollutants reduced from truck diversion (THC, CO, PM, VOC)	



Thank You

